

AXIS

L-SHAPED DESK



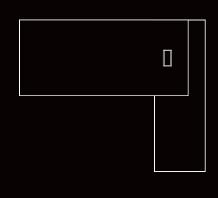
DESCRIPTION:

- · Executive L-shaped desk.
- · 18mm thick wooden top in laminate finish with PVC lipping.
- · Based on metal structure and metal cross leg formed from metal sheets in electrostatic powder coated paint.
- · Attached side includes 3 wooden lockable drawers and a cabinet with lockable wooden leaf in laminate finish.
- · Including a leg concealed cable management system with aluminum flap.
- · Excluding electric source and grommet power outlet.
- · Can be matched with corresponding pedestal, credenza and coffee table.

STANDARD DIMENSIONS:

CODE	LXWXH
AXISLD220	220x180x75 CM

TECHNICAL DRAWING:







FINISHES:

Laminate Metal





AXIS

WORKSTATION



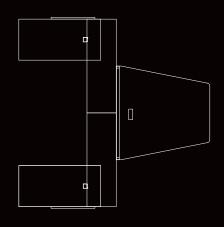
DESCRIPTION:

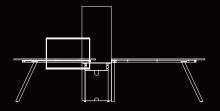
- · Operative workstation.
- · 18mm-thick MDF wooden top in laminate finish with ABS lipping
- · Standing on metal cross leg in electrostatic powder coated finish.
- · Attached side include different storage areas.
- · Include fabric separator with aluminum lipping.
- · Including concealed cable management system with aluminum flap.
- · Excluding electric source and grommet power outlet.
- · Can be matched with corresponding pedestal, credenza and coffee table.

STANDARD DIMENSIONS:

CODE	LXWXH
AXISWS	326x320x163 CM

TECHNICAL DRAWING:







FINISHES:

Laminate Metal Fabric



mobica. Data sheet

AXIS

WORKSTATION



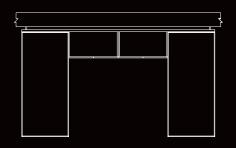
DESCRIPTION:

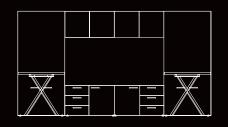
- · Operative workstation.
- · 18mm-thick MDF wooden top in laminate finish with ABS lipping
- · Standing on metal cross leg in electrostatic powder coated finish.
- · Attached side include different storage areas.
- · Include fabric acoustic paneling.
- · Including concealed cable management system with aluminum flap.
- · Excluding electric source and grommet power outlet.
- · Can be matched with corresponding pedestal, credenza and coffee table.

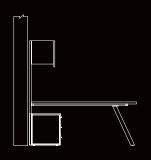
STANDARD DIMENSIONS:

CODE	LXWXH
AXISWS2	331x183x180 CM

TECHNICAL DRAWING:







FINISHES:

Laminate Metal Fabric

